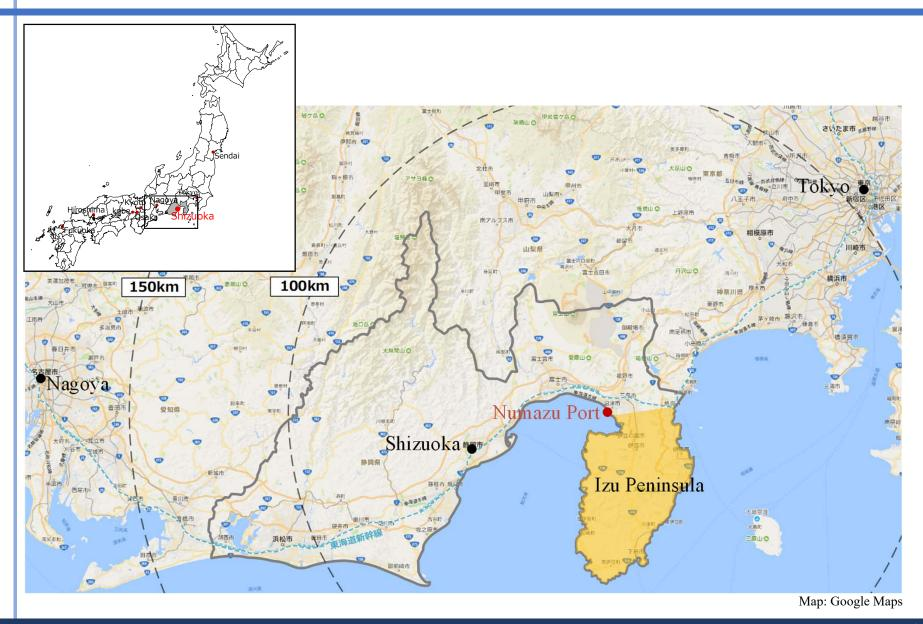


1. Location of Numazu Port



2. Overview of Numazu Port

■ Proposed anchoring and landing points Legends Tender boats' turning around area

Wharf for boat to anchor

National Highway

Prefectural Highway

Beach

Item

Mooring facilities

Calmness (Limiting

wave height: 0.5m)

Nautical condition

Use of land behind

Time required to major tourist

attractions

Influence on fishery

Width of harbor entrance

Depth contour: 10m depth

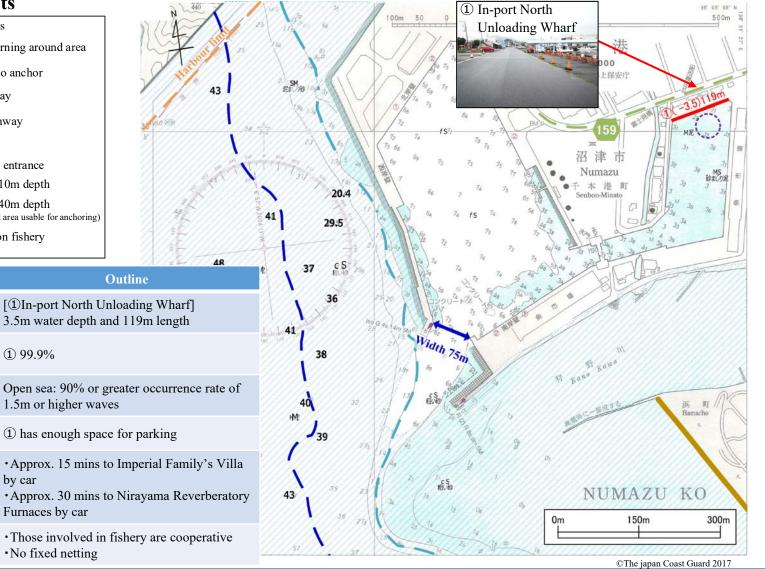
Depth contour: 40m depth (Roughly determined area usable for anchoring)

1) 99.9%

Furnaces by car

•No fixed netting

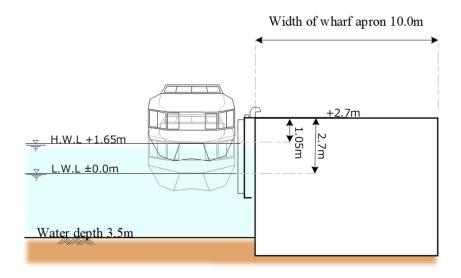
Area for common fishery



3. Major Mooring Facility

① In-port North Unloading Wharf

Item	Outline
Berth size	[① In-port North Unloading Wharf] Water depth: 3.5m; and Total length: 10m Crown height: H.W.L.+1.65m +1.05m L.W.L.±0.00m +2.70m Apron width:10.0m



4. Numazu Port Weather Conditions

Suitable Port Call Timing (Weather Condition)

Events

Throughout the year

Strawberry picking

January - May

Viewing of Shuzenji Temple Garden
 Folymory M

February – March

Kano River Fireworks Festival

The last Saturday and Sunday of July

· Yosakoi Tokaido Dance Festival

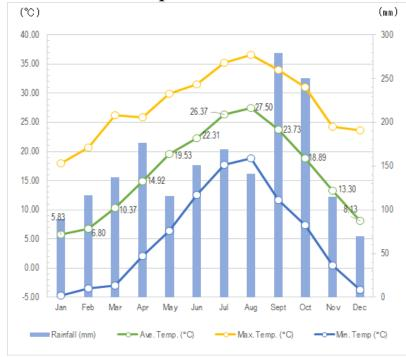
The second Saturday of November



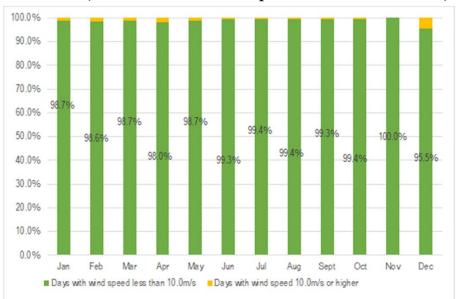
Best season for Numazu Port

January - July

ORainfall/Temperature

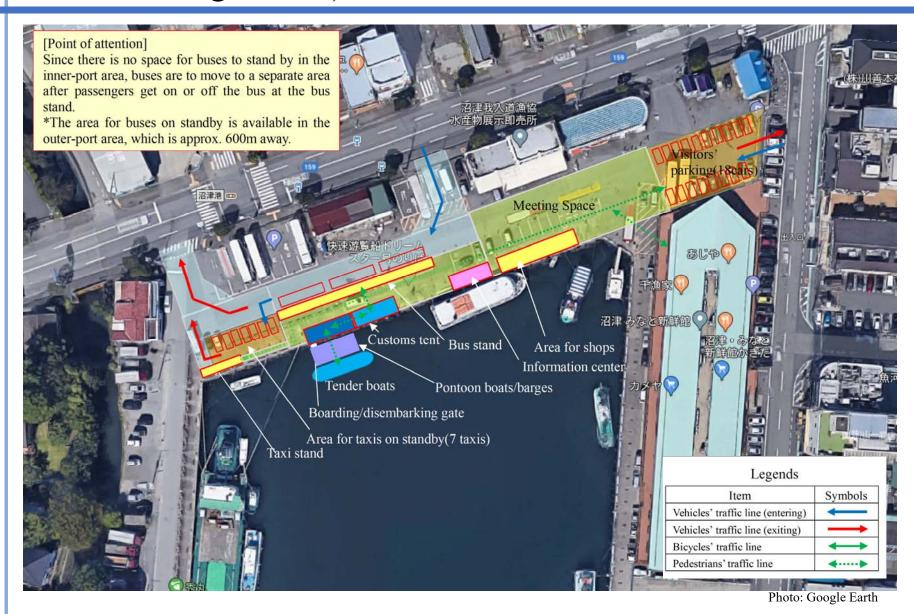


OWind (Incidence of wind speed less than 10m/s*)



^{*} Incidence of days when the wind speed during the ship passage period of 8:00 to 17:00 is less than 10.0m/s based on hearings from shipping companies.

5. Flow Planning (Planned use of the In-port North Unloading Wharf)



6. Regional Tourist Resources



4 Mt. Ushibuse Park Parking: 23 cars Park with a great view of Okusuruga Bay.



10 Cape Ose Parking: 300 cars

Offering a view of the most magnificent mountain of Japan, Mt. Fuji, across the sea.



8 Awashima Marine Park

Parking: 150 cars The whole island offers a range of leisure activities.



7 Niravama Reverberatory Furnaces Parking: 50 cars

Designated world heritage site and the only remaining commercial reverberatory furnace in Japan.



12 Shuzenji hot springs Parking: 73 cars and for 10 large vehicles

Renowned hot spring designated as one of 100 famous spas in Japan.

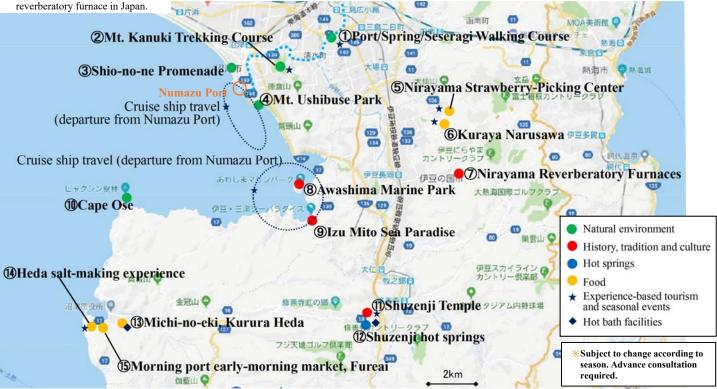


13 Michi-no-eki. Kurura Heda

vehicles



experience Parking: 42 cars and 3 large Parking: about 100 cars × Offering hands-on experience Facilities acting as a local of traditional old salt making. revitalization center.



Map: Google Maps

7. Optional Tour Plans (1)

Lunch

12:00

Nakaizu Scenic Spots Course (Time required: 7 hours)

Walk around Shuzenji area Arrival



Arrival

Arrival





- · Walk in Shuzenji area visiting Shuzenji temple and the bamboo grove · Visit open-air baths such as Hakoyu,
- Kawarayu and other hot springs (onsen) Appreciation of hina dolls contributed by
- onsen spa hostesses • Appreciation of special gardens (around Feb and Mar)

Walk around Nirayama area Arrival Departure



Walk around historical sites such as a world heritage designated site of Nirayama Reverberatory Furnaces and other sites connected to the Genji

Nirayama Strawberry-picking Center



Departure

★ Strawberrypicking experience (Jan-early May)

Kurava Narusawa



★Tea leaf-picking experience (spring and autumn)

■ Sannoura and Heda Course (Time required: 7 hours)

Aquariums and theme parks

Uchiura area



Departure 11:50 You can enjoy an aquarium on an uninhibited island, Awashima Marine Park, and Izu Mito Sea Paradise displaying deep sea dwellers in a large water tank.

Lunch Arrival



Arrival

14:30

You can shop for seafood and other local products at the


morning port market, Fureai, and the michi-no-eki, Kurura

Heda.

Departure

Departure Numazu

Nishiura area



You can shop for seafood and other local products at the morning port market, Fureai, and the michino-eki, Kurura Heda

Suruga Bay scenic spots course

Suruga Bay scenic spots course



Tour around scenic spots from Heda Port to Cape Ose (approx. 90 mins)

Uchiura area



Cruise offering a panoramic view of Mt. Fuji offshore in Suruga Bay

★ Suruga Bay cruise experience (Departure from Mito Port, for approx. 30 mins)

Numazu

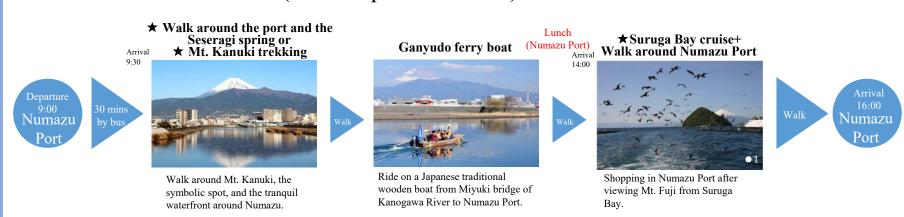
★: Experience-based tourism

Lunch

Departure

7. Optional Tour Plans ②

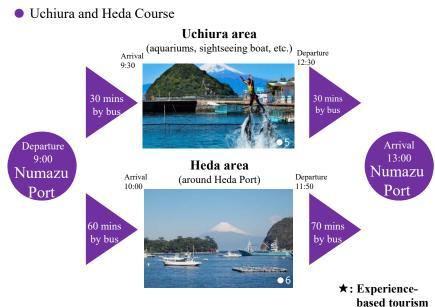
■ Town Area Walk Course (Time required: 7 hours)



■ Short Course (Time required: 4 hours)

• Shuzenji Temple and Nirayama Historical Spots Course





8. Port Area Walking Courses



1 Numazu Port Restaurant Street

Street lined with restaurants where you can enjoy fresh seafood from the Port.



6 Numazu Deepblue Aquarium

The first aquarium in Japan mainly exhibiting deep sea creatures.



(11) Ganyudo Ferry Jetty
Magnificent view of Mt. Fuji from

this ferry boat is a must-see.



3 Shio-no-ne Promenade
Promenade from Senbon Matsubara
pine forest to Shige Beach, favored
by many novelists and celebrities.



5 Large Flood Gate and Observation Deck, View-O

Offering a 360-degree panoramic view from 30m above ground.

